

Product Brief

PEX 8712, PCI Express Gen 3 Switch, 12 Lanes, 3 Ports

Highlights

PEX 8712 General Features

- o 12-lane, 3-port PCIe Gen 3 switch - Integrated 8.0 GT/s SerDes
- o 19 x 19mm², 324-pin FCBGA package
- o Typical Power: 3.5 Watts

PEX 8712 Key Features

o Standards Compliant

- PCI Express Base Specification, r3.0 (compatible w/ PCIe r1.0a/1.1 & 2.0)
- PCI Power Management Spec, r1.2
- Microsoft Vista Compliant
- Supports Access Control Services
- Dynamic link-width control
- Dynamic SerDes speed control

o High Performance

- *performance* PAK
 - ✓ Read Pacing (bandwidth throttling) ✓ Multicast
 - ✓ Dynamic Buffer/FC Credit Pool
- Non-blocking switch fabric
- Full line rate on all ports
- Packet Cut-Thru with 112ns max packet latency (x4 to x4)
- 2KB Max Payload Size
- Flexible Configuration
 - Ports configurable as x1, x2, x4, x8
 - Registers configurable with strapping pins, EEPROM, I²C, or host software
 - Lane and polarity reversal
 - Compatible with PCIe 1.0a PM
- Multi-Host & Fail-Over Support - Configurable Non-Transparent (NT) port
 - Failover with NT port

 - Two upstream/Host ports with 1+1 failover to the other upstream port
- Quality of Service (QoS)
 - Eight traffic classes per port
 - Weighted round-robin source port arbitration

o Reliability, Availability, Serviceability

- ♦ visionPAK
 - ✓ Per Port Performance Monitoring
 - Per port payload & header counters
 - ✓ SerDes Eye Capture
 - ✓ PCIe Packet Generator
 - ✓ Error Injection and Loopback
- 3 Hot Plug Ports with native HP Signals
- All ports hot plug capable thru I^2C (Hot Plug Controller on every port)
- ECRC and Poison bit support
- Data Path parity
- Memory (RAM) Error Correction
- INTA# and FATAL_ERR# signals
- Advanced Error Reporting
- Port Status bits and GPIO available • Per port error diagnostics
- JTAG AC/DC boundary scan

The ExpressLane[™] PEX 8712 device offers Multi-Host PCI Express switching capability enabling users to connect multiple hosts to their respective endpoints via scalable, high bandwidth, non-blocking interconnection to a wide variety of applications including servers, storage, communications, and graphics platforms. The PEX 8712 is well suited for fan-out, aggregation, and peer-to-peer traffic patterns.

Multi-Host Architecture

The PEX 8712 employs an enhanced version of PLX's field tested PEX 8612 PCIe switch architecture, which allows users to configure the device in legacy single-host mode or multi-host mode with two host ports capable of 1+1 (one active & one backup) host failover. This powerful architectural enhancement enables users to build PCIe based systems to support high-availability, failover, redundant, or clustered systems.

High Performance & Low Packet Latency

The PEX 8712 architecture supports packet cut-thru with a maximum latency of 112ns (x4 to x4). This, combined with large packet memory, flexible common buffer/FC credit pool and non-blocking internal switch architecture, provides full line rate on all ports for performance-hungry applications such as servers and switch fabrics. The low latency enables applications to achieve high throughput and performance. In addition to low latency, the device supports a packet payload size of up to 2048 bytes, enabling the user to achieve even higher throughput.

Data Integrity

The PEX 8712 provides end-to-end CRC (ECRC) protection and Poison bit support to enable designs that require end-to-end data integrity. PLX also supports data path parity and memory (RAM) error correction circuitry throughout the internal data paths as packets pass through the switch.

Flexible Configuration

The PEX 8712's 3 ports can be configured to lane widths of x1, x2, x4, or x8. Flexible buffer allocation, along with the device's flexible packet flow control, maximizes throughput for applications where more traffic flows in the downstream, rather than upstream, direction. Any port can be designated as the upstream port, which can be changed dynamically. Figure 1 shows some of the PEX 8712's common port configurations in legacy Single-Host mode.

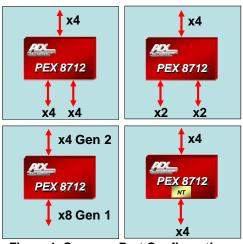


Figure 1. Common Port Configurations



Product Brief

PEX 8712, PCI Express Gen 3 Switch, 12 Lanes, 3 Ports

The PEX 8712 can also be configured in Multi-Host mode. In Multi-Host mode, a virtual switch is created for each

host port and its associated downstream ports inside the device. The traffic between the ports of a virtual switch is completely isolated from the traffic in other virtual switches. With the PEX 8712 in Multi-Host mode, users can choose two ports as host/upstream ports and assign the remaining downstream port to the desired host. In this scenario, one of the hosts will serve

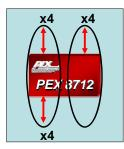


Figure 2. Multi-Host **Port Configuration**

as a failover port which will not have a downstream port of its own. If the primary host were to fail, the secondary host would then take over this downstream port (see Figure 2).

The PEX 8712 also provides several ways to configure its registers. The device can be configured through strapping pins, **I²C interface**, host software, or an optional serial EEPROM. This allows for easy debug during the development phase, performance monitoring during the operation phase, and driver or software upgrade.

Dual-Host & Failover Support

In Single-Host mode, the PEX 8712 supports a Non-Transparent (NT) Port, which enables the implementation of dual-host systems for redundancy and host failover

capability. The NT port allows systems to isolate host memory domains by presenting the processor subsystem as an endpoint rather than another memory system. Base address registers are used to translate addresses; doorbell registers

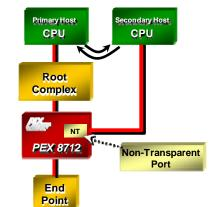


Figure 3. Non-Transparent Port

are used to send interrupts between the address domains; and scratchpad registers (accessible by both CPUs) allow inter-processor communication (see Figure 3).

Multi-Host & Failover Support

In Multi-Host mode, PEX 8712 can be configured with two upstream host ports, each with its own dedicated downstream ports. The device can be configured for 1+1 redundancy. The PEX 8712 allows the hosts to communicate their status to each other via special doorbell registers. In failover mode, if a host fails, the host designated for failover will disable the upstream port attached to the failing host and program the downstream ports of that host to its own domain. Figure 4a shows a two host system in Multi-Host mode with two virtual switches inside the device and Figure 4b shows Host 1 disabled after failure and Host 2 having taken over all of Host 1's end-points.

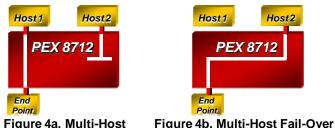


Figure 4a. Multi-Host

Hot Plug for High Availability

Hot plug capability allows users to replace hardware modules and perform maintenance without powering down the system. The PEX 8712 hot plug capability feature makes it suitable for High Availability (HA) applications. All three ports include a Standard Hot Plug Controller. If the PEX 8712 is used in an application where one or more of its downstream ports connect to PCI Express slots, each port's Hot Plug Controller can be used to manage the hot-plug event of its associated slot. Every port on the PEX 8712 is equipped with a hot-plug control/status register to support hot-plug capability through external logic via the I^2C interface.

SerDes Power and Signal Management

The PEX 8712 provides low power capability that is fully compliant with the PCIe power management specification and supports software control of the SerDes outputs to allow optimization of power and signal strength in a system. Furthermore, the SerDes block supports **loop-back** modes and advanced reporting of error conditions, which enables efficient management of the entire system.

Interoperability

The PEX 8712 is designed to be fully compliant with the PCI Express Base Specification r2.0, and is backwards compatible to PCI Express Base Specification r1.1 and r1.0a. Additionally, it supports **auto-negotiation**, lane reversal, and polarity reversal. Furthermore, the PEX 8712 is tested for Microsoft Vista compliance. All PLX



PEX 8712, PCI Express Gen 3 Switch, 12 Lanes, 3 Ports

switches undergo thorough interoperability testing in PLX's **Interoperability Lab** and **compliance testing at the PCI-SIG plug-fest.**

*performance*PAK[™]

Exclusive to PLX, *performance*PAK is a suite of unique and innovative performance features which allows PLX's Gen 2 switches to be the highest performing Gen 2 switches in the market today. The *performance*PAK features consists of the Read Pacing, Multicast, and Dynamic Buffer Pool.

Read Pacing

The Read Pacing feature allows users to throttle the amount of read requests being made by downstream devices. When a downstream device requests several long reads back-to-back, the Root Complex gets tied up in serving that downstream port. If that port has a narrow link and is therefore slow in receiving these read packets from the Root Complex, then other downstream ports may become starved – thus, impacting performance. The Read Pacing feature enhances performances by allowing for the adequate servicing of all downstream devices.

Multicast

The Multicast feature enables the copying of data (packets) from one ingress port to both egress ports in one transaction allowing for higher performance in dualgraphics, storage, security, and redundant applications, among others. Multicast relieves the CPU from having to conduct multiple redundant transactions, resulting in higher system performance.

Dynamic Buffer Pool

The PEX 8712 employs a dynamic buffer pool for Flow Control (FC) management. As opposed to a static buffer scheme which assigns fixed, static buffers to each port, PLX's dynamic buffer allocation scheme utilizes a common pool of FC Credits which are shared by other ports. This shared buffer pool is fully programmable by the user, so FC credits can be allocated among the ports as needed. Not only does this prevent wasted buffers and inappropriate buffer assignments, any unallocated buffers remain in the common buffer pool and can then be used for faster FC credit updates.

visionPAK[™]

Another PLX exclusive, *vision*PAK is a debug diagnostics suite of integrated hardware and software instruments that users can use to help bring their systems to market faster. *vision*PAK features consist of Performance Monitoring, SerDes Eye Capture, Error Injection, SerDes Loopback, and more.

Performance Monitoring

The PEX 8712's real time performance monitoring allows users to literally "see" ingress and egress performance on each port as traffic passes through the switch using PLX's Software Development Kit (SDK). The monitoring is completely passive and therefore has no affect on overall system performance. Internal counters provide extensive granularity down to traffic & packet type and even allows for the filtering of traffic (i.e. count only Memory Writes).

SerDes Eye Capture

Users can evaluate their system's signal integrity at the physical layer using the PEX 8712's SerDes Eye Capture feature. Using PLX's SDK, users can view the receiver eye of any lane on the switch. Users can then modify SerDes settings and see the impact on the receiver eye. Figure 5 shows a screenshot of the SerDes Eye Capture feature in the SDK.

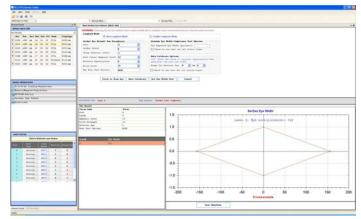


Figure 5. SerDes Eye Capture

PCIe Packet Generator

The PEX 8712 features a full-fledged PCIe Packet Generator capable of creating programmable PCIe traffic running at up to Gen 3 speeds and capable of saturating a x16 link. Using PLX's Software Development Kit (www.plxtech.com/sdk), designers can create custom traffic scripts for system bring-up and debug. Fully integrated into the PEX 8712, the Packet Generator proves to be a very convenient on-chip debug tool. Furthermore, the Packet Generator can be used to create PCIe traffic to test and debug other devices on the system.



PEX 8712, PCI Express Gen 3 Switch, 12 Lanes, 3 Ports

Error Injection & SerDes Loopback

Using the PEX 8712's Error Injection feature, users can inject malformed packets and/or fatal errors into their system and evaluate a system's ability to detect and recover from such errors. The PEX 8712 also supports Internal Tx, External Tx, Recovered Clock, and Recovered Data Loopback modes.

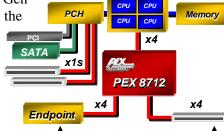
Applications

Suitable for **host-centric** as well as **peer-to-peer traffic patterns**, the PEX 8712 can be configured for a wide variety of form factors and applications.

Host Centric Fan-out

The PEX 8712, with its symmetric or asymmetric lane configuration capability, allows user-specific tuning to a variety of host-centric applications. Figure 6 shows a server design where the PEX 8712 is being used to fan-out to endpoints and PCI Express slots. Since the PEX 8712 is

compliant with PCIe Gen 1 and Gen 2 devices, the PEX 8712 can also be used to bridge Gen 1 and Gen 2 endpoints to Gen 3 chipsets and processors (and vice versa).



L PCle Gen1, Gen2, or Gen3 slots 🕇

Figure 6. Host Centric Fan-Out

Network Interface Cards

The PEX 8712 can also be utilized in communications applications such as Network Interface Cards (NICs). NICs can utilize the PEX 8712 for its fan-out capabilities. In Figure 7, the PEX 8712 is uses x4 links on a Dual-port 10-Gigabit Ethernet (GE) NIC card links to connect the host to the 10GE ports. The peer-to-peer communication feature of the PEX 8712 allows the endpoints to communicate with each other without any intervention or management by the host.

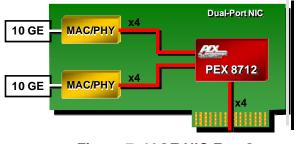


Figure 7. 10GE NIC Fan-Out

Embedded Systems

The PEX 8712 is well suited for embedded applications as well. Embedded applications, like the example shown in Figure 8, commonly use a number of independent modules for functions such as control plane processing, data acquisition, or image processing to name a few possibilities. Figure 8 represents an embedded system utilizing a PEX 8612 to fan-out to two ASICs/FPGAs.




Figure 8. Embedded Systems

Fail-Over in Storage Systems with Multicast

The PEX 8712's Multicast feature proves to be very useful in storage systems. In the example shown in Figure 9, the Multicast feature enables the PEX 8712 to copy data coming from the host to two downstream ports (see yellow traffic patterns) in one transaction as opposed to having to execute two separate transactions to send data to the backup chassis. By offloading the task of backing up data onto the secondary system, processor and system performance is enhanced.

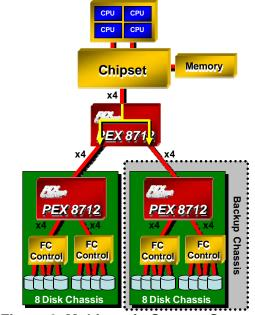


Figure 9. Multicast in Storage Systems



Product Brief

PEX 8712, PCI Express Gen 3 Switch, 12 Lanes, 3 Ports

Software Model

From a system model viewpoint, each PCI Express port is a virtual PCI to PCI bridge device and has its own set of PCI Express configuration registers. It is through the upstream port that the BIOS or host can configure the other ports using standard PCI enumeration. The virtual PCI to PCI bridges within the PEX 8712 are compliant to the PCI and PCI Express system models. The Configuration Space Registers (CSRs) in a virtual primary/secondary PCI to PCI bridge are accessible by type 0 configuration cycles through the virtual primary bus interface (matching bus number, device number, and function number).

Interrupt Sources/Events

The PEX 8712 switch supports the INTx interrupt message type (compatible with PCI 2.3 Interrupt signals) or Message Signaled Interrupts (MSI) when enabled. Interrupts/messages are generated by PEX 8712 for hot plug events, doorbell interrupts, baseline error reporting, and advanced error reporting.

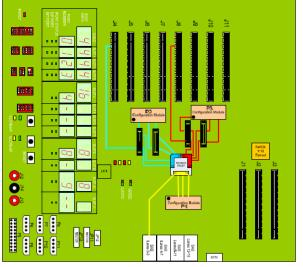


Figure 10. PEX 8712 RDK

Development Tools

PLX offers hardware and software tools to enable rapid customer design activity. These tools consist of a hardware module (PEX 8712 RDK), hardware documentation (available at <u>www.plxtech.com</u>), and a Software Development Kit (also available at <u>www.plxtech.com</u>).

ExpressLane PEX 8712 RDK

The PEX 8712 RDK (see Figure 10) is a hardware module containing the PEX 8712 which plugs right into your system. The PEX 8712 RDK can be used to test and validate customer software, or used as an evaluation vehicle for PEX 8712 features and benefits. The PEX 8712 RDK provides everything that a user needs to get their hardware and software development started.

Software Development Kit (SDK)

PLX's Software Development Kit is available for download at <u>www.plxtech.com/sdk</u>. The software development kit includes drivers, source code, and GUI interfaces to aid in configuring and debugging the PEX 8712.

Both *performance*PAK and *vision*PAK are supported by PLX's RDK and SDK, the industry's most advanced hardware- and software-development kits.

Product Ordering Information

| Part Number | Description |
|------------------|--|
| PEX8712-AA80BC G | 12-Lane, 3-Port PCI Express Switch, Pb-Free (19x19mm ²) |
| PEX8712-AA RDK | PEX 8712 Rapid Development Kit |

PLX Technology, Inc. All rights reserved. PLX, the PLX logo, ExpressLane, Read Pacing and Dual Cast are trademarks of PLX Technology, Inc. All other product names that appear in this material are for identification purposes only and are acknowledged to be trademarks or registered trademarks of their respective companies. Information supplied by PLX is believed to be accurate and reliable, but PLX assumes no responsibility for any errors that may appear in this material. PLX reserves the right, without notice, to make changes in product design or specification.

Visit <u>www.plxtech.com</u> for more information.